FLR-1 Series Compact Diaphragm Regulators

Features

- O Similar to FCR-1 Series Regulators with larger orifice to provide higher flow capacity
- Three port configurations available
- 316L SS body for corrosive or toxic gases,
 Nickel-plated Brass body for non-corrosive gases
- With special cleaning and packaging, applicable to oxygen-enriched environments
- O Configuration with filter installed at inlet as standard
- O Panel mounted or installed with screw at the bottom

Technical Data

- Single-stage regulator
- O Maximum inlet pressure: 500 or 1500 psig
- Outlet pressure range: 0~25, 0~50, 0~100 or 0~250 psig
- Material of the internal components:

Seat: PCTFE

Diaphragm: Hastelloy

Filter: 316L

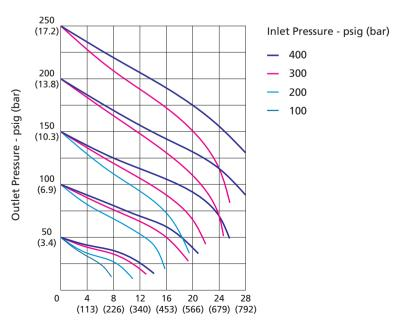
- Temperature: -40°F~+165°F (-40°C~+74°C)
- O Leak rates:

Internal: $\leq 1x10^{-7}$ mbar·l/s helium External: $\leq 1x10^{-9}$ mbar·l/s helium

- O Flow coefficient (Cv): 0.14
- \bigcirc Weight (regulator only): \approx 1.98 lbs (0.9 kg)
- O Body ports: 1/4" female NPT for inlet, outlet and gauge

Model: FLR-16L-15-100-00-00-Z

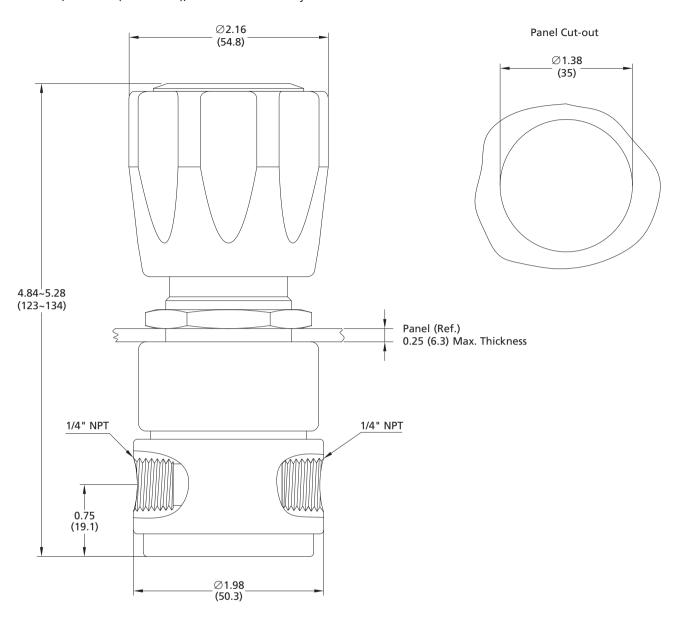
Typical Flow Chart

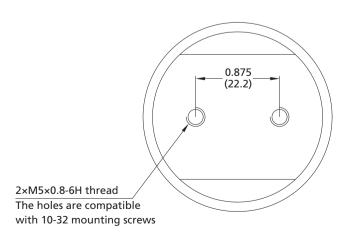


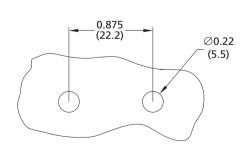
Flow Rate - SCFM (SLPM) Nitrogen



Dimensions, in inches (millimeters), are for reference only.

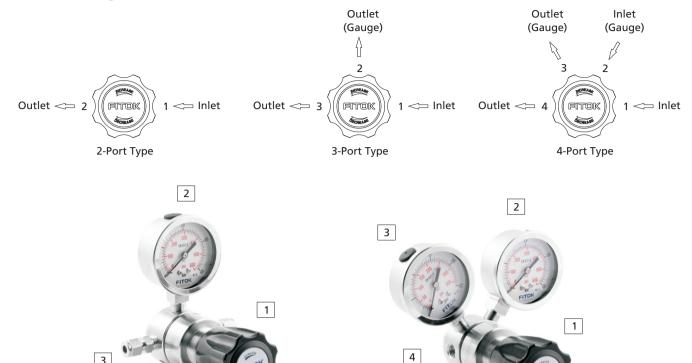




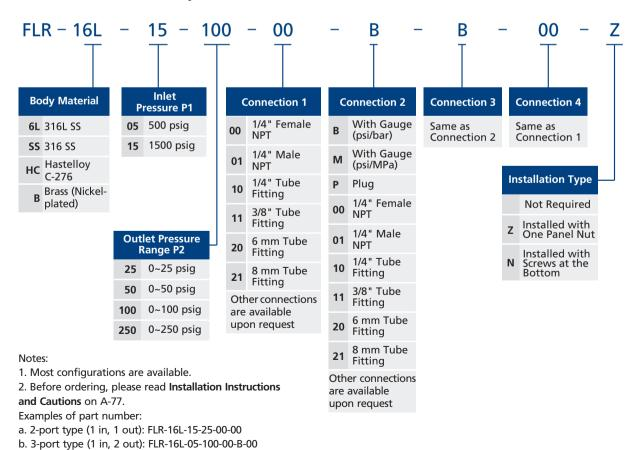


Bottom Panel Cut-outs





Part Number Description





FLR-2 Series Piston Regulators

Features

- Applicable to non-corrosive gases or low-viscosity liquids
- Easy to assemble and disassemble, convenient replacement of springs with different output ranges
- O Robust piston-sensed design to provide safety and reliability
- With special cleaning and packaging, applicable to oxygen-enriched environments
- Three port configurations available
- O Panel mounted or installed with screws at the bottom

Technical Data

- Single-stage regulator
- Maximum inlet pressure: 3000 or 4500 psig
- Outlet pressure range: 0~250, 0~500, 0~750 or 0~1000 psig
- Material of the internal components:

Main Seat: PCTFE (PEEK for Venting Model)

Vent Seat: PCTFE Piston: 316L

O-ring: Viton or Kalrez

Filter: 316L

- Temperature: -15°F~+165°F (-26°C~+74°C)
- O Leak rates:

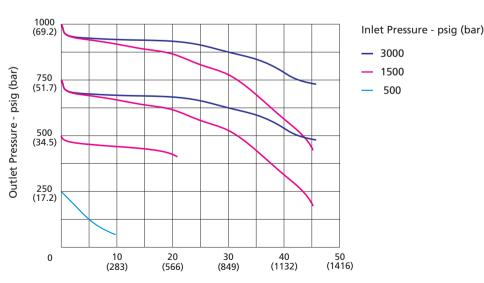
Internal: Bubble-tight
External: Bubble-tight

Flow coefficient (Cv):
Without vent: 0.06

Vent: 0.1

- Weight (regulator only): ≈1.98 lbs (0.9 kg)
- O Body ports: 1/4" female NPT for inlet, outlet and gauge

Typical Flow Chart

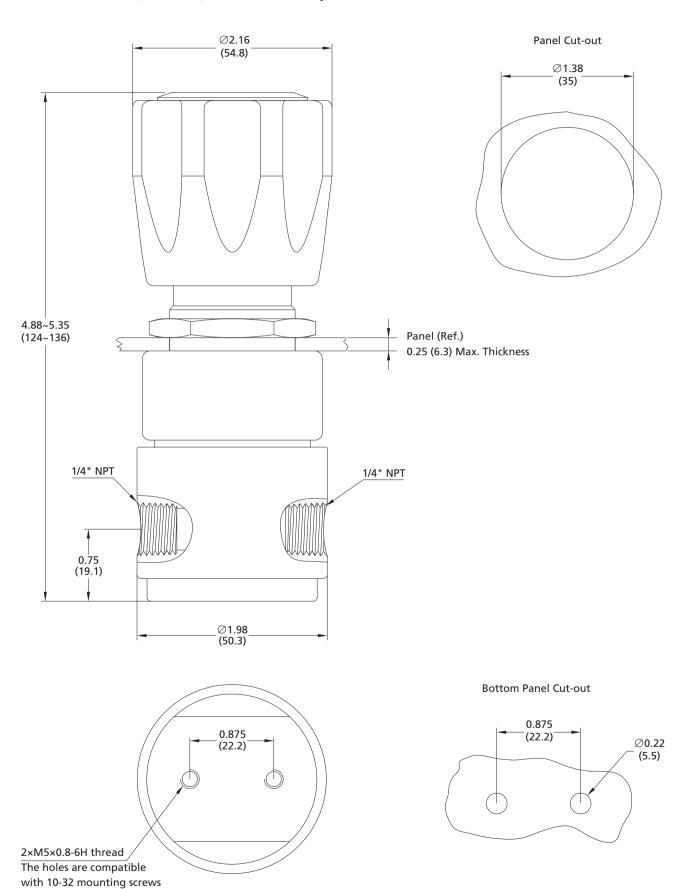




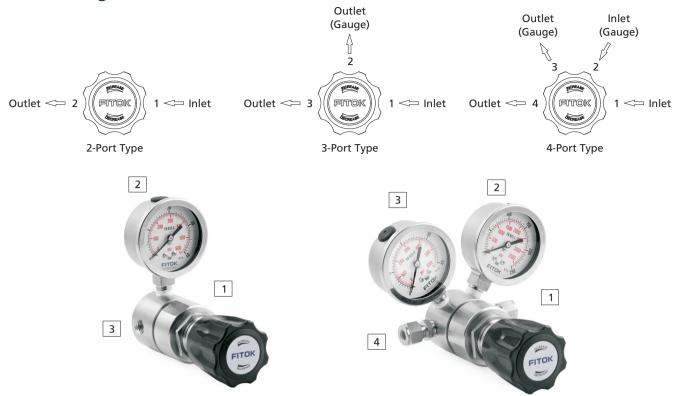


Model: FLR-2SS-45-1000-00-00-Z

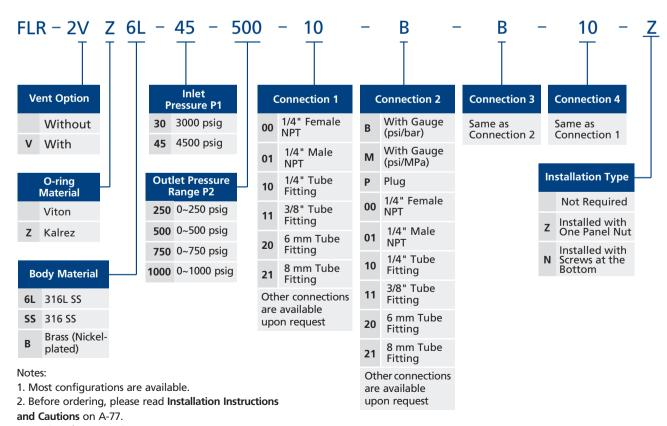








Part Number Description



Examples of part number:

- a. 2-port type (1 in, 1 out): FLR-26L-30-250-00-00
- b. 3-port type (1 in, 2 out): ,FLR-2SS-45-1000-00-00-00



FLR-3 Series Medium Flow Diaphragm Regulators

Features

- For high inlet pressure applications
- Balanced poppet
- With large orifice to minimize outlet pressure change when inlet pressure reduces
- Large diameter convoluted diaphragm to increase pressure sensitivity
- 316L SS body for corrosive or toxic gases, Brass body for non-corrosive gases
- With special cleaning and packaging, applicable to oxygen-enriched environments
- Three port configurations available
- O Panel mounted or installed with screws at the bottom
- Fitted with captured vent as standard

Technical Data

- Single-stage regulator
- O Maximum inlet pressure: 500 or 3000 psig
- Outlet pressure range: 0~25, 0~50, 0~100, 0~150 or 0~200 psig
- Material of the internal components:

Seat: PCTFE

Diaphragm: Hastelloy

- Temperature: -40°F~+140°F (-40°C~+60°C)
- Calculate Leak rates:

Internal: Bubble-tight

External: ≤1x10⁻⁹ mbar·l/s helium

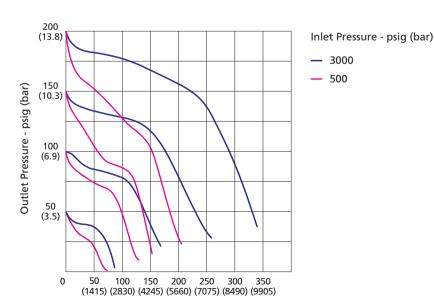
- O Flow coefficient (Cv): 1.0
- Weight (regulator only): ≈3.53 lbs (1.6 kg)
- \bigcirc Body ports: 1/2" female NPT for inlet, outlet

1/4" female NPT for gauge

PITOR DITOR

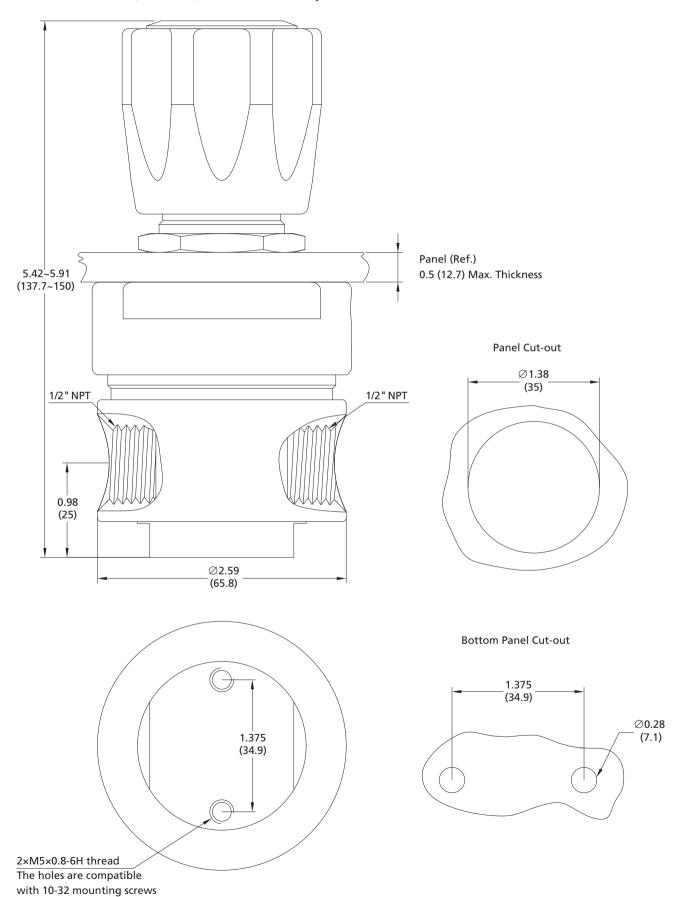
Model: FLR-3SS-30-100-04-04-Z

Typical Flow Chart

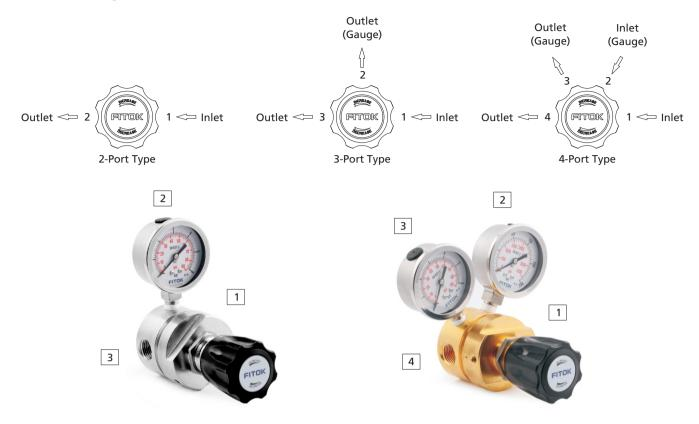


Flow Rate - SCFM (SLPM) Nitrogen

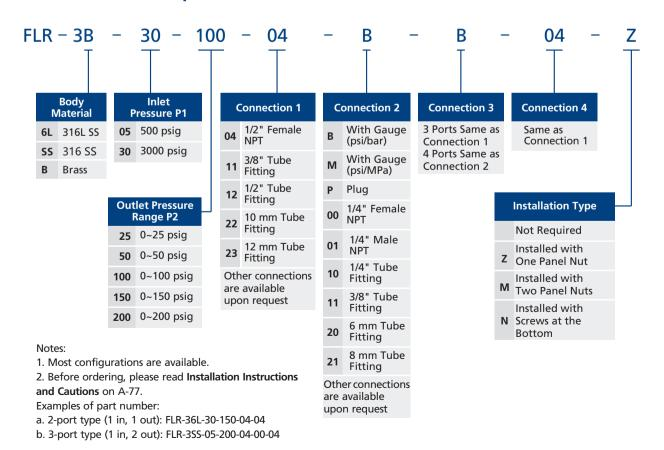








Part Number Description





FLR-5 Series High Flow Diaphragm Regulators

Features

- O Suitable for low pressure and high flow applications
- O Large diameter convoluted diaphragm to increase pressure sensitivity
- © 316L SS body for corrosive gases, and Brass body for non-corrosive gases
- Fitted with captured vent as standard
- With special cleaning and packaging, applicable to oxygen-enriched environments
- Panel mounted or installed with screws at the bottom

Technical Data

- Single-stage regulator
- O Maximum inlet pressure: 500 psig
- Outlet pressure ranges: 0~15, 0~30, 0~75, 0~150 psig
- Material of the internal components:

Seat: PCTFE

Diaphragm: Hastelloy

- Temperature: -40°F~+165°F (-40°C~+74°C)
- O Leak rates:

Internal: Bubble-tight

External: ≤1×10⁻⁹ mbar.l/s helium

O Flow coefficient (Cv): 1.8

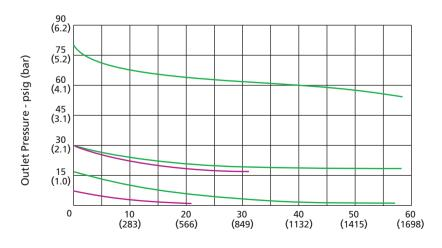
 \bigcirc Weight (regulator only): \approx 5.95 lbs (2.7 Kg)

Body ports: 3/4"female NPT for inlet, outlet, 1/4"female NPT for gauge



Model: FLR-56L-05-100-04-04-Z

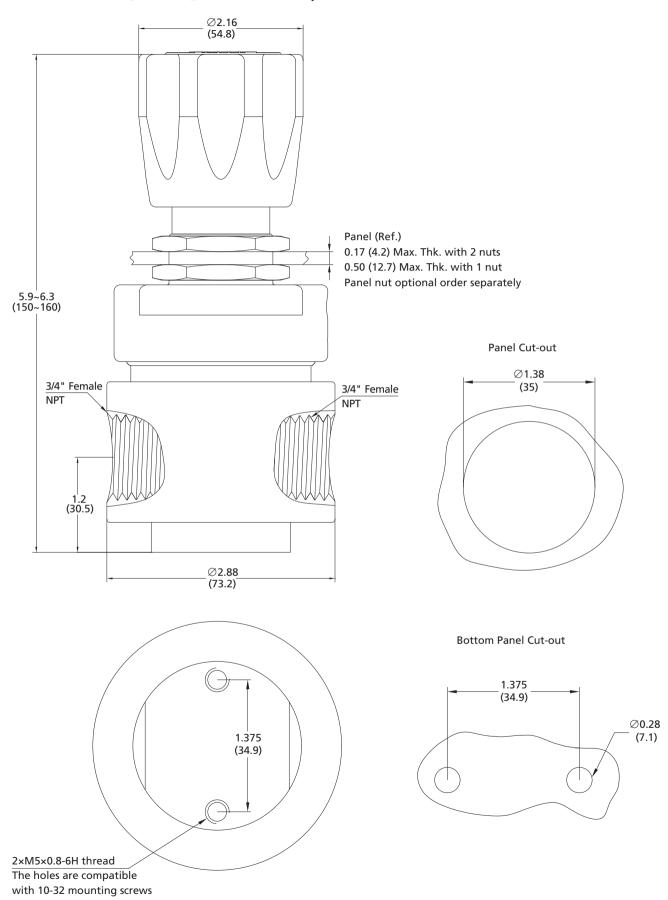
Typical Flow Chart



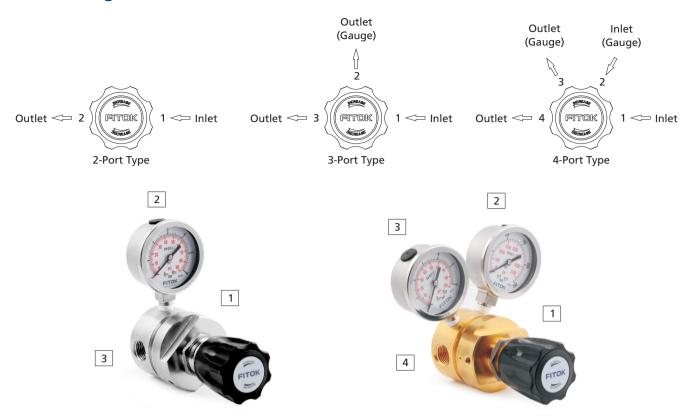
Flow Rate - SCFM (SLPM) Nitrogen

Inlet Pressure - psig
— 500 — 200



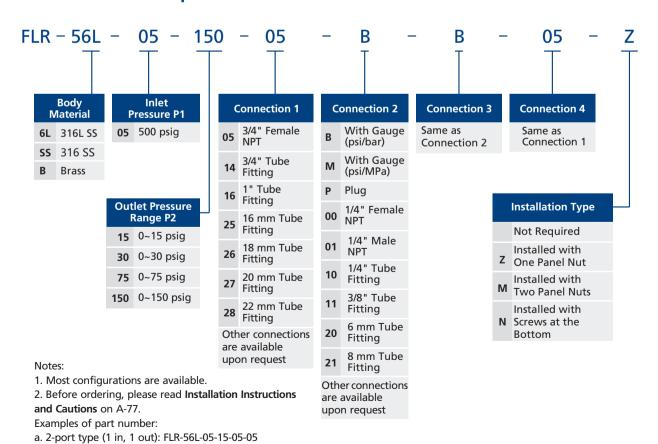






Part Number Description

b. 3-port type (1 in, 2 out): FLR-56L-05-30-05-B-05 c. 4-port type (2 in, 2 out): FLR-5SS-05-150-05-B-8-05





FBR-1 Series Miniature Piston Regulators

Features

- O Applicable to non-corrosive gases or low-viscosity liquids
- © Easy to assemble and disassemble, convenient replacement of springs with different output ranges
- O Robust piston-sensed design to provide safety and reliability
- With special cleaning and packaging, applicable to oxygen-enriched environments



Model: FBR-1SS-60-220-00-00-00

Technical Data

Media contact materials

Body: 316, 316L or Brass (Nickel-plated)

Seat: PCTFE, PEEK or Vespel Piston: Aluminium Alloy

O-ring: Viton, Kalrez or Buna-N

Filter: 316L

Operating conditions

Maximum rated inlet pressure: 6000 psig

Outlet pressure ranges: 0~80, 0~140, 0~220, 0~700, 0~1200, 0~1800 psig

Temperature: -15°F~+165°F (-26°C~+74°C)

Functional performance

Test pressure: 150% of maximum rated pressure Burst pressure: 300% of maximum rated pressure

Leak rates:

Internal: Bubble-tight
External: Bubble-tight

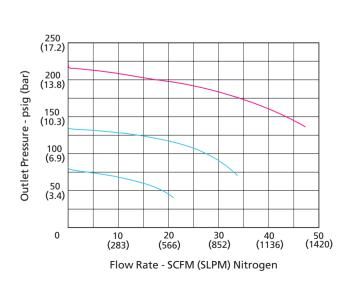
Solution Flow coefficient (Cv): 0.06

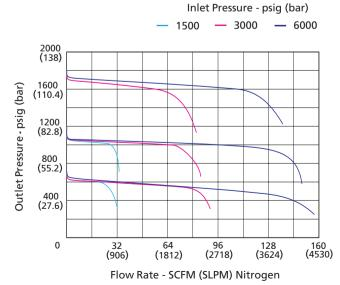
- 110W COETTICIETTE (CV). 0.00

Weight(regulator only): 0.93 lbs (0.4 kg)

O Body ports: 1/4" female NPT for inlet and outlet

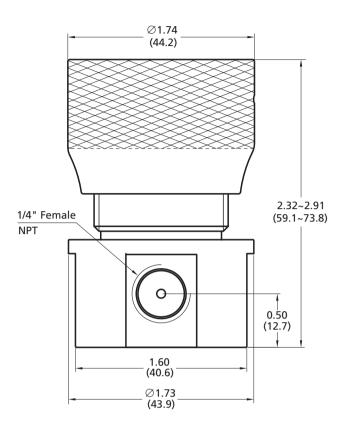
Typical Flow Chart

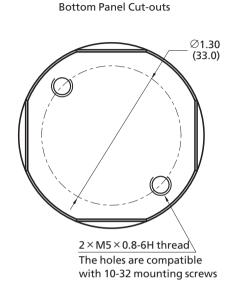






Dimensions, in inches (millimeters), are for reference only.



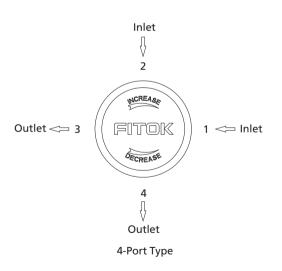


Port Configurations



2-Port Type

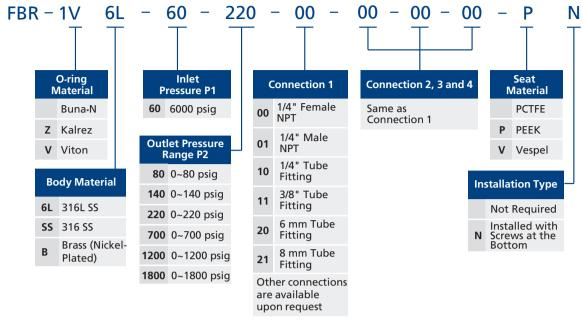








Part Number Description



Notes:

- 1. Most configurations are available.
- 2. Before ordering, please read **Installation Instructions and Cautions** on A-77.

Examples of part number:

- a. 2-port type (1 in, 1 out): FBR-16L-60-80-00-00
- b. 4-port type (2 in, 2 out): FBR-16L-60-80-00-00-00



High Pressure Regulators

HPR-10 Series High Pressure Piston Regulators

Features

- 316 Stainless steel or brass body optional
- Robust piston sensed design
- Stable outlet pressure and easy tune
- 7 different outlet pressure ranges
- All pressure ranges can be vented to 0 psig
- Applicable to general gases or liquid
- Panel mountable

Technical Data

Maximum inlet pressure:Stainless: 10000 psigBrass: 6000 psig

Outlet pressure range: 10~500, 15~800, 15~1500, 30~2500, 50~4000, 60~6000 or 200~10000 psig

Materials of the internal components:

Seat: PEEK Piston: 316L

O-rings: Viton or NBR

Filter: 316L

- Temperature: -15°F~+165°F (-26°C~+74°C)
- O Leak rates:

Internal: Bubble-tight
External: Bubble-tight

© Flow coefficient (Cv): 0.06

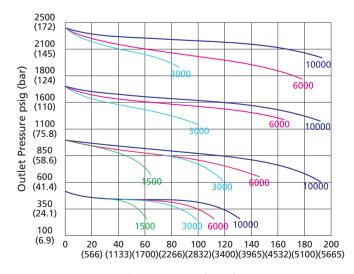
© Weight: ≈5.75 lbs (2.6 kg)

O Body ports: 1/4" female NPT for inlet, outlet and gauge



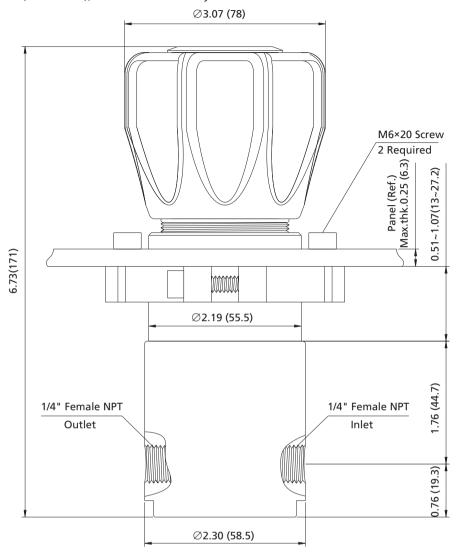
Model: HPR-10SSN-100-100-00-00-ZV

Flow Chart

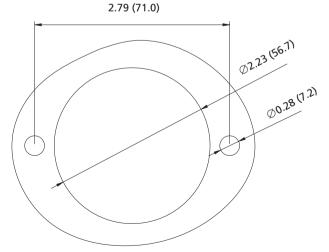


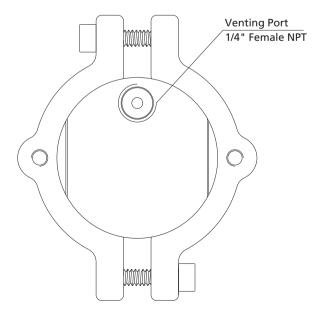
Flow rate SCFM (SLPM) Nitrogen






Panel Cut-outs Bottom View

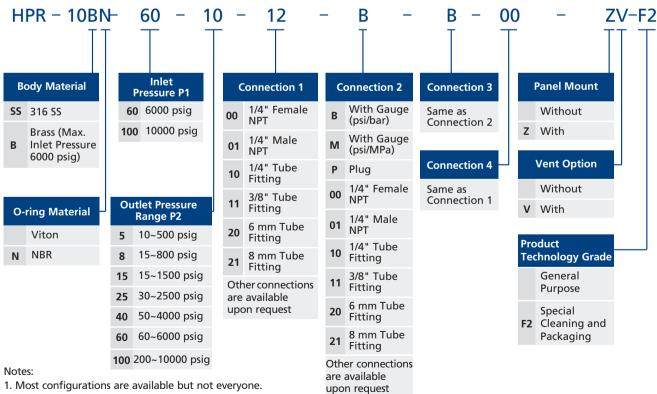








Part Number Description



- 2. Venting port can not be blocked.
- 3. For liquid services, install the regulator with the venting port pointed vertically down.
- 4. Before ordering, please read **Installation Instructions and Cautions** on A-77. Examples of part number:
- a. 2-port type (1 in, 1 out): HPR-10SS-60-40-00-00
- b. 3-port type (1 in, 2 out): HPR-10B-60-60-00-B-00
- c. 4-port type (2 in, 2 out): HPR-10SS-100-25-00-B-B-00



HPL-06 Series High Pressure High Flow Regulators

Features

- O For high pressure and high flow applications
- Large piston sensor gives excellent sensitivity
- O Balanced valve design ensures stable downstream pressure
- O Three port configurations available
- O Panel mounting available
- With special cleaning and packaging, applicable to oxygen-enriched environments

Technical Data

Maximum inlet pressure:
 Stainless steel: 4500 psig

Brass: 3750 psig

- Outlet pressure ranges: 0~300, 0~600, 0~1000, 0~1500 psig
- Material of the main components:

Body: 316 SS or brass

Seat: PCTFE Piston: 316L

O-rings: Viton or Kalrez

- Temperature: -15°F~+220°F (-26°C~+104°C)
- O Leak rates:

Internal: Bubble-tight
External: Bubble-tight

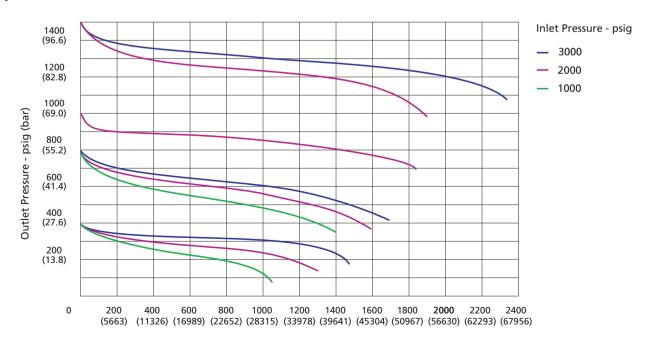
Solution Flow coefficient (Cv): 2.0

- Weight (regulator only): ≈ 6.25 lbs (2.83 Kg)
- Sody ports: 1/2" female NPT for inlet, outlet, 1/4" female NPT for gauge



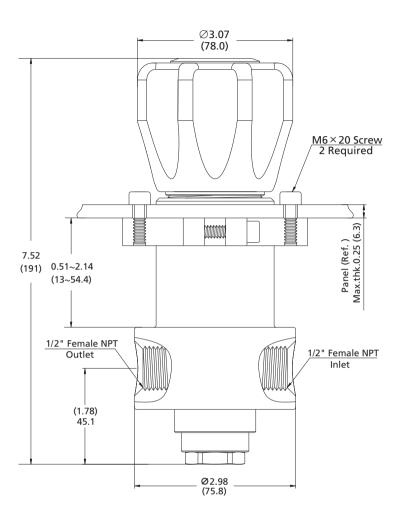
Model: HPL-06SS-45-1000-04-04-Z

Typical Flow Chart

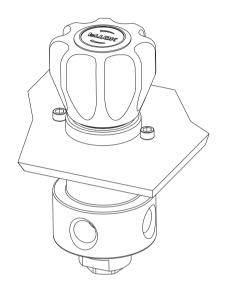


Flow Rate - SCFM (SLPM) Air

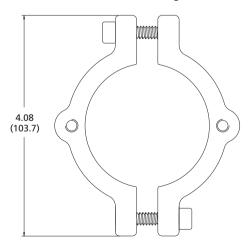


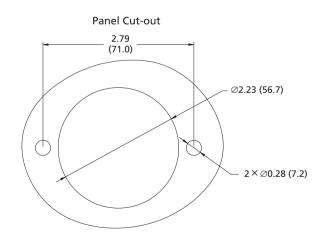


Panel Mounting




Panel Mounting Kit

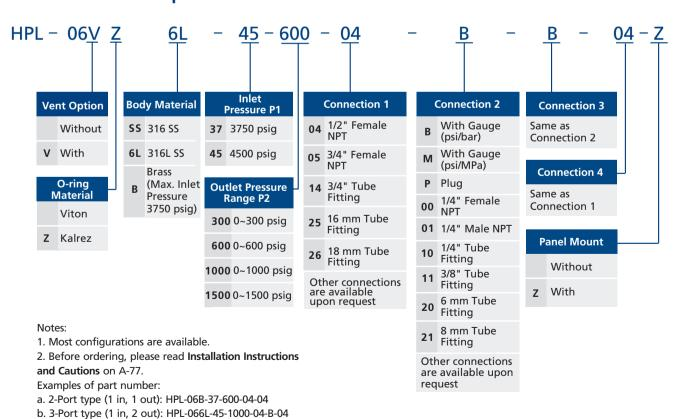








Part Number Description



c. 4-Port type (2 in, 2 out): HPL-06SS-45-1500-04-B-B-04